SUPPORT YOUR LOCAL CAMERA

Christina Fox

Guild of Television Cameramen

www.urbanfox.tv

Guild of TV Cameramen

- Help and support to broadcast cameramen
- Magazine (2) and newsletter (4)
- Free workshops for members
- Cameraman's forum where you can get help and advice
- www.gtc.org.uk
- Talk to us on our stand

Supporting your camera

- Hints and tips to help you spend your money wisely
- I am a big fan of tripods

UrbanFox Ltd

All of this presentation is on my website

www.urbanfox.tv/seminar

Hand Held - cons

- Wobble, wobble, wobble
- ...especially when camera is zoomed in
- Can look amateurish
- Shoulder ache and back pain
- Some cameras are not designed to be hand held

Hand Held

- It's cheap
- It's relatively easy
- No setting up time
- Go where you want when you want

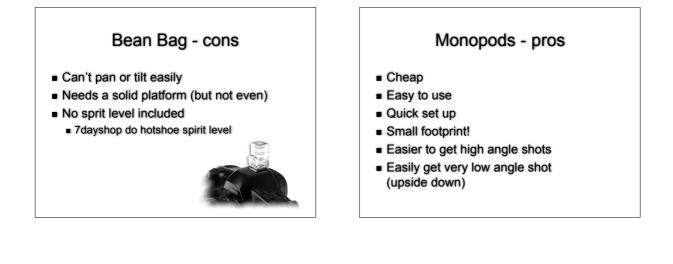
Bean Bags


- Cheap
- So, simple you can make your own
- Great for low angle shots
- Fast set up useful if you might be 'moved on'
- Easy to set up camera in difficult places
- Easy to transport

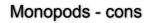
Bean bags

- The Pod www.7dayshop.com
- Double bean bag www.wildlifewatchingsupplies.co.uk
- Cinesaddle www.cinesaddle.com









- You can't let go
- Unless you have a good head difficult to tilt camera (although easy to pan)
- Need a remote zoom controller when working at height

Tripods

- Good, stable images
- Shots are level (unless you want a Dutch angle)
- Great when zoomed in
- Perfect when focus pulling
- Smooth moves fast or slow
- You won't get back ache

Thought for the day

"Reputations are earned by being able to hand hold a camera well - reputations are kept by putting it back on the tripod."

David Drinkwater - Senior cameraman NZ

Choosing a Tripod

}

- Vinten
- Manfrotto
- all owned by parent company } }
- Sachtler
- Vitec
- Miller
- Panther

How Much?

- Spend as much as possible
- £250 £1,000 for DV and HDV
- £1,000+ for DSR500 type camera

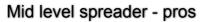
Check out...

Robust

- should out-live your camera
- Weight
 - Fit for purpose
 - Carbon fibre is expensive

Height? Min and Max height

- Baby legs?
- Two sections or three sections? How big is the boot of your car?
- Easy to use leg adjustments



- Easier to have legs at different heights eg up stairs
- Good for uneven ground

Mid level spreader - cons

- Easy to lose the feet!
- Can have a large footprint when fully extended (although some are adjustable)

Ground level spreader - pros

- Offer better torsion rigidity (compared to mid level)
- Snow shoe effect useful for skiing shoots

Ground level spreader - cons

- Subjected to the grounds heat and cold, so, cheaper one may snap or warp
- Can get dirty and muddy need to be cleaned to prevent seizing up
- Best on a flat surface
- Takes time to remove it

Other stuff...

- Spiked feet
- Spirit level
- Quick release hot shoe
- Separate pan and tilt head frictions

Stabilisation Systems

- Small hand held rigs
- Full body Steadicam
- Jibs
- Cranes











www.steadystick.de/e/home.htm







